JUST FOR KIX SIZE GUIDE

YOUTH SIZES | ADULT SIZES | IMPORTANT NOTES

YOUTH SIZES

JUST FOR KIX YOUTH SIZE CHARTS

	4	6	6x7	8	10	12	14	
Chest (in)	22.5	24	25.5	27	28.5	30	31.5	
Waist (in)	21	22	22.5	23	24	25-26	26-27	
Hip (in)	23	25	26.5	28.5	30	32	33.5	
Girth (in)	39-41	42-43	44.45	46-47	48-49	50-51	52-53	
Inseam (in)	18	20	22	24.75	27.25	28	29.5	

TIGHTS

Child	2-6
Child	8-12
Adult	S/M

Child	2-6	Uniforms size 4 - 6			
Child	8-12	Uniforms size 6x7 - 12			
Adult	S/M	Uniforms size 14, XS, S			
Adult	L/XL	Uniforms size M, L, XL, XXL			

HOW TO MEASURE YOUR BODY

1. CHEST

Measure around the fullest part, across bust points, keeping the tape horizontal.

2. WAIST

Measure around the narrowest part (typically the small of your back and where your body bends side to side), keeping the tape horizontal.

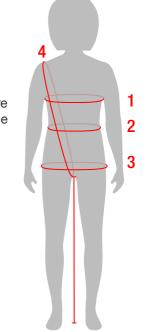
3. HIP

Measure around the fullest part of your hips, keeping the tape horizontal.


4. GIRTH Measure from the high point shoulder down the front through crotch and up the back to starting point.

the floor

5. INSEAM Measure inside of leg, from the crotch to



The following models are in a Just For Kix Uniforme. Their sizes and measurment are listed as a comparisson to help you find the best fit for your dancer.



ADULT SIZES

JUST FOR KIX ADULT SIZE CHARTS

	XS	SA	MA	LA	XL	XXL	3XL	4XL
Chest (in)	33	34.5	35-36	37-38	40-42	42-44	46-48	50-52
Waist (in)	25-26	26-27	28.5-29	29.5-31	33-35	35-36	40-42.5	43-45.5
Hip (in)	35-36	36-37	37-38	39-40	42-44	45-47	49-51	53-54
Girth (in)	55-57	58-59	60-62	63-64	65-68	67-70	71	72
Inseam (in)	30	30.5	31	32	33	33	33	33

TIGHTS

Child	2-6	Uniforms size 4 - 6			
Child	8-12	Uniforms size 6x7 - 12			
Adult	S/M	Uniforms size 14, XS, S			
Adult	L/XL	Uniforms size M, L, XL, XXL			

HOW TO MEASURE YOUR BODY

1. CHEST

Measure around the fullest part, across bust points, keeping the tape horizontal.

2. WAIST

Measure around the narrowest part (typically the small of your back and where your body bends side to side), keeping the tape horizontal.

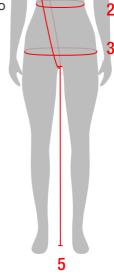
3. HIP

Measure around the fullest part of your hips, keeping the tape horizontal. 4. GIRTH

Measure from the high point shoulder down the front through


crotch and up the back to starting point. 5. INSEAM Measure inside of leg, from the

crotch to the floor



listed as a comparisson to help you find the best fit for your dancer.

The following models are in a Just For Kix Uniforme. Their sizes and measurment are



PANTS & SKIRTS:

IMPORTANT NOTES

- Hip and Inseam Measurement are all you need to look at. • If you order a size that is much bigger than the hip measurement, the pant or skirt may
- fall off. • We have included an inch or 2 of extra length to the pants on top of the inseam
- measurement.

TOPS & DRESSES WITHOUT ATTACHED LEO: Chest, Waist, Hips and Girth are all you need to look at.

LEOTARDS OR SKIRTED LEOTARDS:

over the size chart. If this is the case, go first off of the girth.

- length will fit into leo. Use chest waist and hips to help guide your size selection.
- No need to measure Inseam. • Everyones bodies are different. Some people may have measurements that are all

• Girth measurement is very important as this measurement will determine if the body